



Visualisation in climate services

Isadora Christel Jiménez

Head of Knowledge Transfer team, Earth Sciences Department



S2S4E project has received funding from the Horizon 2020 programme under grant agreement n 776787. The research leading to these results is part of the Copernicus Climate Change Service (C3S) (Contract number: C3S_429g_BSC), a programme being implemented by the European Centre for Medium-Range Weather Forecasts (ECMWF) on behalf of the European Commission. The content of this presentation reflects only the author's view. The European Commission is not responsible for any use that may be made of the information it contains.

The New york Times

Opinion

How Scientists Got Climate Change So Wrong

Few thought it would arrive so quickly. Now we're facing consequences once viewed as fringe scenarios.

By Eugene Linden

Mr. Linden has written widely about climate change.

Nov. 8, 2019













The New Hork Times

pinion

How Scientists Got Climat Wrong

Few thought it would arrive so quickly. Now w consequences once viewed as fringe scenarios

By Eugene Linden

Mr. Linden has written widely about climate change.

Nov. 8, 2019





Comments 2070



The comments section is closed. To submit a letter to the editor for publication, write to letters@nytimes.com.

Reader Picks



Donald Criss



Munday, WV | Nov. 10, 2019

Your article seems to suggest climate scientists have gotten it wrong by underestimating the severity of the consequences climate change would bring about. Not so much. Many scientists, myself included, viewed the dire predictions generated by computer models and empirical data with great concern over the last three decades. The news got worse with each iteration of the climatic models, painting a picture no one wanted to see and suggested remedies no one wanted employ. The dire consequences of climate change is is not fringe alarmist ranting; it is reality. The notion that if scientists had only given adequate warning, action would have been taken does not reflect reality. Scientist are concerned with assembling and interpreting facts, not motivated by a perceived need for consensus. Failure to address the problem is the result of bureaucratic caution and politics based on short-term economic gains for the wealthy few.

24 Replies 3137 Recommend Share

Flag



CitizenJ



Times Pick

Nice town, USA Nov. 10, 2019

Please. The problem is not that scientists got something wrong, The problem is that climate change denialists went to work soon after scientists started urgent warnings. They are still at work



1990

CHANGE THING



2007

LIKE A BROKEN RECORD



1995

DEFINITELY A PROBLEM.



WE REALLY HAVE CHECKED AND WE'RE NOT MAKING THIS UP.



2001

TEP, WE SHOULD REALLY BE GETTING ON WITH SORTING THIS OUT PRETTY SOON



15 THIS THING ON?



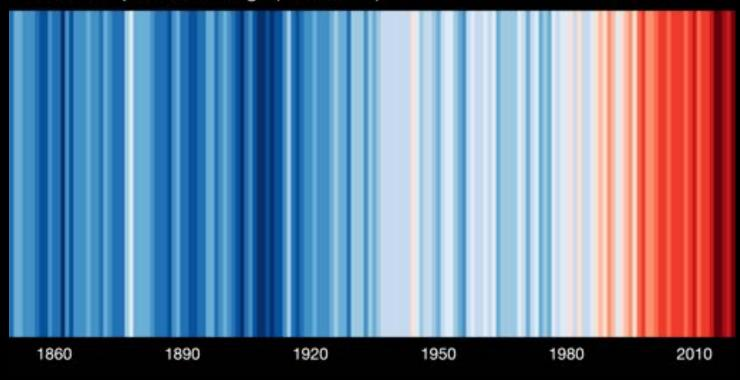




NARRATIVES

VISUALS #ShowYourStripes

Global temperature change (1850-2019)



Not only for broad audiences...

Policy makers

Industry

Civil protection





... and many more

Engage them Raise Awareness Trigger action ACTIONABLE INFORMATION



Climate Services

Lourenço et al. (2016) Nature Climate Change

opinion & comment

COMMENTARY:

The rise of demand-driven climate services

Tiago Capela Lourenço, Rob Swart, Hasse Goosen and Roger Street

With the concept of climate services rapidly climbing research and research-funding agendas worldwide, the time is ripe for a debate about the objectives, scope and content of such services.

ver the past decade, multiple frameworks and agendas have been proposed for climate services¹⁻². These initiatives have tried to keep up with an ever-growing knowledge base, a more informed appreciation of the importance of climate for decision-making, and a greater demand for all sorts of climate-related

The Climate Services Roadmap' recently launched by the European Commission takes on a broader perspective where climate services can cover the 'transformation of climate-related data — together with other relevant information — into customised products [...] and any other service in relation to climate that may

Comprehensive information about existing climate services is not readily available, suggesting that a market for such services and products may be growing slowly or not at all. It has been suggested that the current business area is relatively small, in both number and size of involved organizations', and/or too fragmented'.





Three examples of visualisations for climate services



1. Can we add more information?


- 2. WOWfactor
- 3. Let's be practical





www.s2s4e.eu/dst






Something we learned



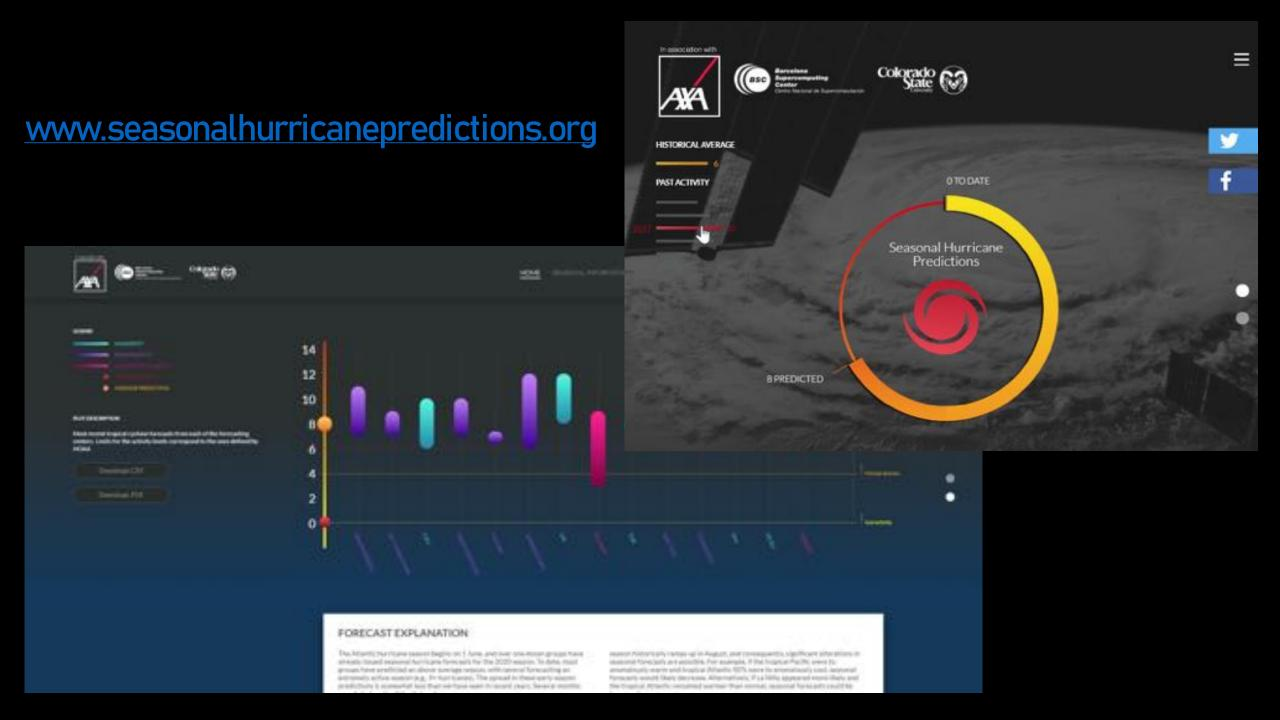
Interacting with information is key

There is still a lot to do to make information really actionable



- 1. Can we add more information?
- 2. WOWfactor
 - 3. Let's make it simple





Something we learned



Colors also matter

A service sometimes can be as simple as gathering all relevant information in the same place

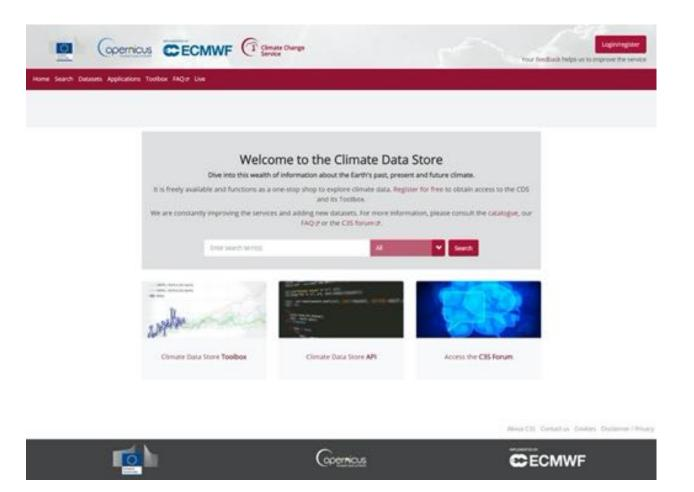


- 1. Can we add more information?
- 2. WOWfactor
- 3. Let's make it simple





Climate Data Store



https://cds.climate.copernicus.eu/



User Experience research



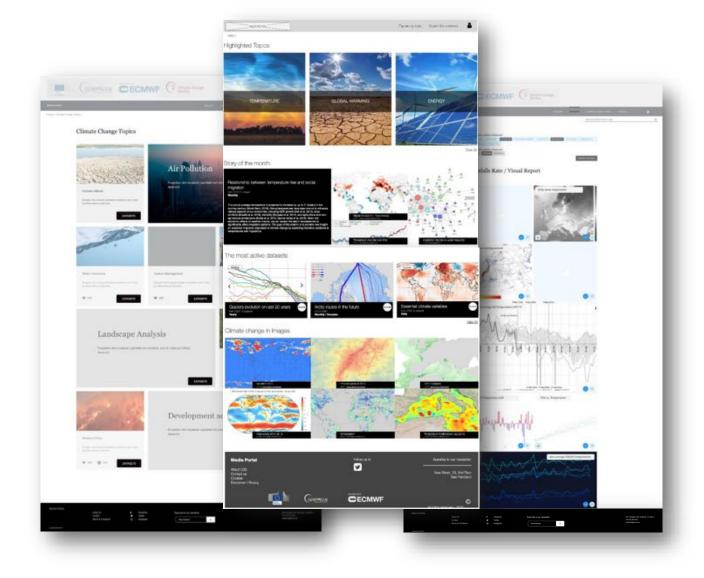
Dentro Alectonal de Supercomputación

... Data was their priority

Want to test it?

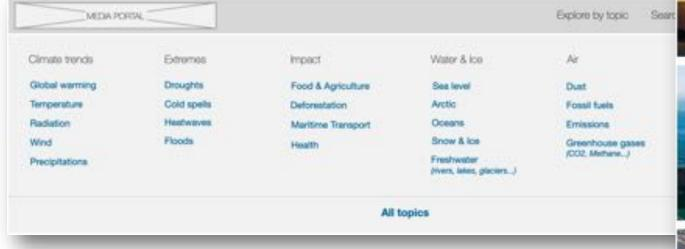
It takes 15 minutes

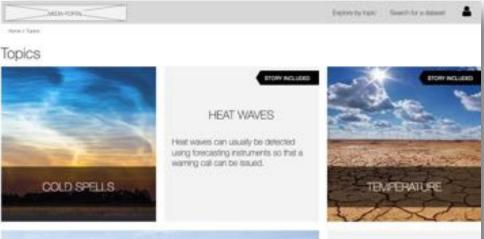
https://bit.ly/2WNMbYY



Or write me if you want to provide more feedback during the development lsadora.Jimenez@bsc.es / @isadorachristel

Finding ideas for articles by exploring by topic







ARCTIC

Without urgent action to cut greenhouse gas emissions, the world will continue to feel the effects of a warring Actic, rising sea levels, changes in climate and preoptation paterns, increasing severe weather events, and loss of fain stocks, bids and marine mammals.



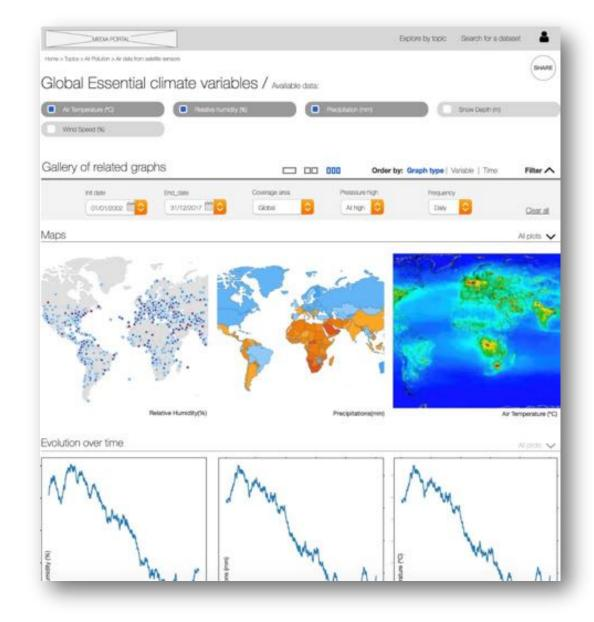
GREENHOUSE GASES (CO2, CARBON, METHANE...)

Greenhouse gases absorb and emit some of the outgoing energy radiated from Earth's surface, causing that heat to be strained in the lower atmosphere.



Exploring visually a selected topic

Downloading BOTH graphics or data





Something we learned

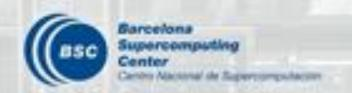


Try control your preconceived ideas

User research and testing functionalities has priority over design









Interacting with information is key

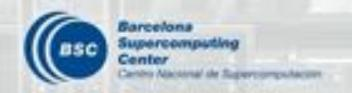
Colors also matter


Try control your preconceived ideas

Isadora Ch. Jiménez @isadorachristel

Isadora.jimenez@bsc.es









S2S4E project has received funding from the Horizon 2020 programme under grant agreement n 776787.

The research leading to some results is part of the Copernicus Climate Change Service (C3S) (Contract number: C3S_429g_BSC), a programme being implemented by the European Centre for Medium-Range Weather Forecasts (ECMWF) on behalf of the European Commission.

The content of this presentation reflects only the author's view. The European Commission is not responsible for any use that may be made of the information it contains.

Isadora Ch. Jiménez @isadorachristel

Isadora.jimenez@bsc.es